

Hobbing Machine 200






The K 200 combines an innovative design principle with state-of-the-art manufacturing technology. It also offers access to a wealth of experience accumulated by generations working in gear cutting. The fully automated Hobbing Machine 200 with a minimum of eight active CNC axes is designed to solve all conceivable gearing problems.



K 200





Manufacture of gear modules 0.3 to 3.0.


The newly developed milling head and its corresponding software ensure that every profile that can be milled is milled, using soft milling (axial and radial milling of spur gears, shafts and pinions; radial or tangential milling of worm gears) and hard machining operations on the same machine. The K 200 can be equipped with a shifting universal milling head that is extremely powerful but small and compact in design and ideal for the hobbing of spur gears and the milling of single- and multi-start worms. Its compact design also allows for it to be swung below the tailstock for the milling of worms using the indexing method.





Shifting universal milling head for the hobbing of spur gears and the milling of single- and multi-start worms

Angular milling head used as adaptor for shifting milling heads when milling single- and multi-start worms



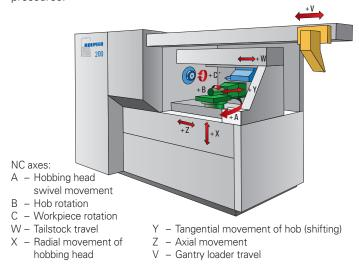
The K 200 lets you soft pre-mill spur gears and worms and then (after hardening) finish hard machine them using the skiving process. Or you can even hob the gear profile straight into the hardened (max. 54 HRC) blank. The advantage: highest quality in the shortest possible time!



The perfect basis for precision and productivity.

The Hobbing Machine 200 combines modern technology with the highest degree of universality and flexibility. The machine provides the solution for all conceivable gear cutting tasks. Fully automated, the Hobbing Machine 200 features a minimum of eight active CNC axes. Regardless of whether the K 200 is manually loaded or equipped with a unique, highly flexible automation system, it represents the answer to the machining of an increasing number of component variants in ever smaller batch sizes, coupled with the necessity to react quickly to changes in customer requirements. Its closed-loop frame construction prevents deflection of the

tailstock-main spindle axis even under highest possible clamping and machining pressures.



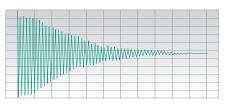
K 200

The machine base.

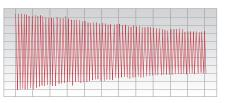
The machine base in high-grade MINERALIT® has outstanding damping qualities. This results in improved surface finishes and extended tool life.

The advantages:

- Excellent vibration damping, resulting in extended tool life and superb surface finishes
- MINERALIT[®] is a thermally very stable material and guarantees consistently good machining results



Vibration damping effect on EMAG machine base made from MINERALIT® polymer concrete



In comparison: vibration damping effect on machine bases made from cast iron

The machining area.

The high-precision, pre-loaded, adjustable indexing mechanism makes certain that the gear profiling quality is the best and most consistent over the lifetime of the machine. The sturdy construction of the work spindle with its pre-loaded precision bearings, and the highly flexible, modular clamping system, guarantee that both wheel-shaped and shaft-type components can be clamped safely and with great precision. Drawtype clamping through the spindle ensures that bearings and guideways are not under stress, a particular advantage in the machining of larger workpieces and those with large angles of inclination.



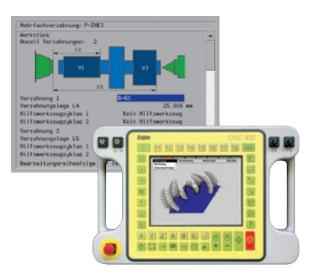
The control system.

The K 200's control system is of the latest generation and has the following characteristics:

Its PC-operating control features a touch-screen panel in lieu of keyboard and mouse. The control has an integral program memory with a capacity of 1 MB (sufficient for over 750 different workpieces).

The user interface Windows "Look and Feel" is similar to that of office PCs.

The continuously developing, already extensive KOEPFER dialogue software allows for the easy generation of complex programs. The control system also offers extensive diagnostics functions including online access to the controls by KOEPFER service personnel.



Highly flexible automation.

The KOEPFER gantry loader, equipped with V-grippers, forms the basis of the automation system. A number of blank and finished component magazines are available to cover a great variety of components. A combination of "ramp" and belt conveyor constitutes the standard solution.

Long-time magazines, like the recirculating storage conveyor, make sure that machines are running for a number of hours and are not only suitable for both wheel- and shaft-type components but can also be reset without much effort.






Compact loader with flexible workpiece magazines, feeder chain and belt conveyor

Long-time recirculating storage conveyor

K 200




Multiple distributor system with multiple feeder rail

The capacity of a gravity-based magazine – and thus the autonomy of the machine – can be greatly enhanced with the use of multiple feeding rails. The triple distributor system can also be used as a twin or even a single distributor. Moving the supporting blocks for the distributor levers provides a practically unlimited number of settings to accommodate different workpiece lengths.



Options.

Special applications - such as the random manufacture of different workpieces with automatic adjustment of gripper unit and workpiece clamping system – can also be realised. Auxiliary tool holders are available in single- or a twin-head configuration. The latter can be used, for instance, to position and debur workpieces simultaneously. Apart from being used for the deburring with wheel or cutting tool, the auxiliary tool holder can also be employed as a vibration damper or as a holder for the sensor used to automatically position the workpieces, or for special applications, such as holding driven deburring tools.



K 200

Options:

- Workholding units for wheel-, pinion- and shaft-type workpieces and milling hobs
- Hydraulic expansion chucks for the clamping of shank hobs
- Hydraulic quick-chucking device for workpieces and milling hobs
- Workholding with expanding mandrels
- Deburring device (vibration damper, holder for sensor) in single- or twin-head configuration
- Automatic, sliding-type chip conveyor
- Oil mist extractor

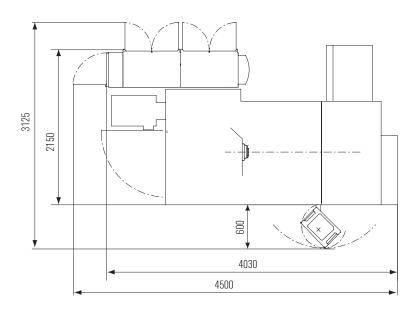
- Suction device for dry hobbing operations
- Automatic orientation for skiving operations
- Software containing special commands, e.g. for the skipping of damaged sectors on the hob, or for various positioning tasks, etc.
- A selection of magazines for blanks and finish-machined components
- Workhandling with robots

Technical data.

Capacity		K 200
Largest module		3
Max. workpiece dia.	mm	120
(This data is valid for automatic loading; larger diame	eters only on cons	sultation or for manually loaded machine
for manual loading and		
hob diameters of 32 mm dia.	mm	180
Max. hobbing length	mm	200
Max. workpiece length	mm	300
Max. work spindle speed	rpm	270 / 450 / 1,000
Max. hobbing speed	rpm	2,000 / 3,000 / 5,000
Max. hob dia.	mm	80
Max. hob width	mm	130 / 100 / 63
Max. hob shift	mm	100 / 70 / 40
Swivel angle of hobbing head		± 45°
Shifting universal milling head		
Milling speed	rpm	200 - 2,000
Max. hob dia.	mm	80
Max. hob width	mm	100
Swivel angle		- 45° / +135°
Largest module		3

Floor plan K 200

Measurements in mm



Subject to change without prior notice

At home in the world.

EMAG

Gruppen-Vertriebs- und Service GmbH

Salach

Austrasse 24 73084 Salach Germany Phone: +49 7162 17-0 Fax: +49 7162 17-820 E-mail: info@salach.emag.com

Frankfurt

Orber Strasse 8 60386 Frankfurt/Main Germany Phone: +49 69 40802-0 Fax: +49 69 40802-412 E-mail: info@frankfurt.emag.com

Köln

Robert-Perthel-Strasse 79 50739 Köln Germany Phone: +49 7162 17-0 Fax: +49 7162 17-820 E-mail: info@koeln.emag.com

Leipzig

Pittlerstrasse 26 04159 Leipzig Germany Phone: +49 341 4666-0 Fax: +49 341 4666-014 E-mail: info@leipzig.emag.com

München

Zamdorferstrasse 100 81677 München Germany Phone: +49 89 99886-250 Fax: +49 89 99886-160 E-mail: info@muenchen.emag.com

Österreich

Glaneckerweg 1 5400 Hallein Austria Phone: +43 6245 76023-0 Fax: +43 6245 76023-20 E-mail: info@austria.emag.com

Dänemark

Horsvangen 31 7120 Vejle Ø Denmark Phone: +45 75 854854 Fax: +45 75 816276 E-mail: info@daenemark.emag.com

Schweden

Glasgatan 19B 73130 Köping Sweden Phone: +46 221 40305 E-mail: info@sweden.emag.com

Polen

Spółka Z Ograniczoną Odpowiedzialnością Oddział w Polsce Miodowa 14 00-246 Warsaw Poland Phone: +48 22 5310500 Fax: +48 71 3137359

Belarus

ul. Timirjazeva, 65 B, Pom. 78 (K.1101) 220035 G. Minsk Belarus Phone: +375 296 205100 Fax: +375 17 2547730 E-mail: info@emag.by

Contact us. Now.

NODIER EMAG INDUSTRIE S.A.

E-mail: info@nodier.emag.com

E-mail: info@emh.emag.com

Pasaje Arrahona, No.18 Centro Industrial Santiga

78592 Noisy le Roi

France

Phone:

Fax:

Spain

Fax:

Phone:

38, rue André Lebourblanc - B.P. 26

+33 130 8047-70

+33 130 8047-69

EMAG MAQUINAS HERRAMIENTA S.L.

08210 Barberá del Vallés (Barcelona)

+34 93 7195080

+34 93 7297107

ZETA EMAG Srl

Viale Longarone 41/A 20080 Zibido S.Giacomo (MI) Italy Phone: +39 02 905942-1 Fax: +39 02 905942-22 E-mail: zetaemag@emag.com

EMAG (UK) Ltd.

Chestnut House, Kingswood Business Park Holyhead Road Albrighton Wolverhampton WV7 3AU Great Britain Phone: +44 1902 37609-0 Fax: +44 1902 37609-1 E-mail: info@uk.emaq.com

KP-EMAG

ul. Butlerova 17 117342 Moscow Russia Phone: +07 495 3302574 Fax: +07 495 3302574 E-mail: info@kp.emag.com

EMAG L.L.C. USA

38800 Grand River Avenue Farmington Hills, MI 48335, USA Phone: +1 248 477-7440 Fax: +1 248 477-7784 E-mail: info@usa.emag.com

EMAG MEXICO

Colina de la Umbria 10 53140 Boulevares Naucalpan Edo. de Mèxico Mexico Phone: +52 55 5374266-5 Fax: +52 55 5374266-4 E-mail: info@mexico.emag.com

EMAG DO BRASIL Ltda.

Rua Schilling, 413 Vila Leopoldina 05302-001 São Paulo SP, Brazil Phone: +55 11 38370145 Fax: +55 11 38370145 E-mail: info@brasil.emag.com

EMAG Machine Tools (Taicang) Co., Ltd.

Building 3, Cang Neng Europe & American Technology Park No. 8 Lou Jiang Rd. (N.) 215400 Taicang P.R. China Phone: +86 512 5357-4098 Fax: +86 512 5357-5399 E-mail: emag@emag-china.com

EMAG INDIA Private Limited

#12, 12th Main Street, 17th Cross Malleswaram Bangalore - 560 055, India Phone: +91 80 23447498 Fax: +91 80 23447498 E-mail: info@india.emag.com Subject to technical changes

EMAG KOREA Ltd.

Rm204, Biz center, SKn Technopark, 190-1, Sangdaewon-dong, Joongwon-gu, Seongnam City, Gyeonggi-do, 462-721, South Korea Phone: +82 31 77644-15 Fax: +82 31 77644-19 E-mail: info@korea.emag.com

TAKAMAZ EMAG Ltd.

1-8 Asahigaoka Hakusan-City Ishikawa Japan, 924-0004 Japan Phone: +81 76 274-1409 Fax: +81 76 274-8530 E-mail: info@takamaz.emag.com

EMAG SOUTH AFRICA

P.O. Box 2900 Kempton Park 1620 Rep. South Africa Phone: +27 11 39350-70 Fax: +27 11 39350-64 E-mail: info@southafrica.emag.com



www.emag.com

/78-1-GB/05.2010 · Printed in Germany · © Copyright EMAG